



2017-2018

A statement in luxury, Signature features a mélange of elegant materials that have been precision-crafted into unique pieces with regal style. Throughout the collection are dramatic statements for living rooms, dining rooms, studies, sitting areas, and bedrooms in a lacquered ebony finish, unique wood veneers, soft gold metals, luscious leathers and sumptuous fabrics. At once refined and aristocratic, Signature is a luxurious collection designed for those whom appreciate fine design.





Dining

Offering a classically inspired palette of black, crème and gold, the Signature collection makes a luxurious statement in the dining room. This timeless palette is executed in a curated mix of textures that beckon all to touch. From the refined Nightfall finish accentuating our Signature dyed eucalyptus veneer to the taupe quilted leather adorning the back of our dining chairs, and as an embellishment on a stately dining table, the collection's couture details are the epitome of elegance and style.



The Aristocrat Dining Table SIG-416-201

The Aristocrat Dining Table is a piece of jewelry unto itself. Its noble, French lines have been elegantly simplified and further enhanced by a soft Majestic Gold metal band that outlines the entire dining table's base. A unique eucalyptus veneer has been dyed to a rich Nightfall finish that enhances the depth of the wood's grain. The top is a beautiful complement to the slender, undulating base and trapezoidal legs that are wrapped in a warm taupe diamondquilted leather. A true Signature piece, this table is elegantly proportioned at 98 inches by 50 inches, and extends with two 22-inch leaves to 142 inches for large gatherings.





DIMENSIONS 98-142W x 50D x 30H in. 248.92-360.68W x 127D x 76.2H cm

The Aristocrat Dining Chair SIG-416-283

Haute couture finds its way into the equestrian elegance of this beautiful dining side chair. The high back of this softly winged chair is artfully tailored in a quilted warm taupe leather and beautifully appointed with a contemporary gold horseshoe pull positioned at the top of the chair back. The gently curved wood legs are tipped with gold metal ferrules in the front. This is a sumptuous chair that will pair elegantly with any dining table.







DIMENSIONS 22W x 25.5D x 42.5H in. 55.88W x 64.77D x 107.95H cm









Our eucalyptus veneers are hand selected from sustainable forests. The veneers are processed and shipped to Italy to undergo the most advanced dyeing process. Our regal Nightfall finish adds depth and drama to the inherently exquisite eucalyptus veneer.

The Rose Dining Table SIG-416-204

This black beauty is a statement in glamour. A work of contemporary art, its base is a highly polished Majestic Gold filigree of intertwined roses. Offset with a black glass top, this table is a sophisticated gem for your collection. At 70 inches, this generous table will be the gorgeous centerpiece to memorable conversations.



DIMENSIONS

72 dia x 29.5H in. 182.88 dia x 74.93H cm



The Regal Dining Arm Chair SIG-416-271

A gloriously carved wood frame punctuates this twenty-first century update to a classic Louis XVI chair. Contemporary Greco Roman details abound in this open armed fauteuil chair. Delicately carved coin and leaf details encircle the upholstered back and extend down the upholstered arm insets and fluted tapered legs. Dressed in a neutral luxurious fabric and finished in a soft Gold Bullion Leaf, this is truly the dressiest of dining chairs. A custom designed arabesque pattern adorns the outside back of the chair. We consider it the jewelry for your dining room.







DIMENSIONS 25.5W x 25.5D x 40.5H in. 64.77W x 64.77D x 102.87H cm

The Regal Dining Side Chair SIG-016-281

A gloriously carved wood frame punctuates this twenty-first century update to a classic Louis XVI chair. Contemporary Greco Roman details abound in this open armed fauteuil chair. Delicately carved coin and leaf details encircle the upholstered back and extend down the upholstered arm insets and fluted tapered legs. Dressed in a neutral luxurious fabric and finished in a soft Gold Bullion Leaf, this is truly the dressiest of dining chairs. A custom designed arabesque pattern adorns the outside back of the chair. We consider it the jewelry for your dining room.



DIMENSIONS 32.5W x 25.5D x 40.25H in. 82.55W x 64.77D x 102.24H cm

The Arabesque Display SIG-416-222

The Arabesque Display—where high-fashion meets grand style. A memorable combination of highly polished Majestic Gold metal doors surrounded by a Satin Ebony cabinet. The metal fretwork doors are a star and diamond pattern with a hint of bamboo etching. The side doors open to reveal access to the interior cabinet. An ultra-clear mirror back panel adds sparkle to the thick glass shelves that are awaiting your most valuable collection. LED lights add an additional glow to enhance your favorite artistic items.



DIMENSIONS 68.5W x 16.25D x 77H in. 173.99W x 41.28D x 195.58H cm

The Sophisticates Dining Chair SIG-416-282

Haute couture finds its way into the equestrian elegance of this beautiful dining side chair. The high back of this softly winged chair is artfully tailored in crème velvet and beautifully appointed with a contemporary gold horseshoe handle at its top back. The gently curved wood legs are tipped with gold metal ferrules in the front. This is a sumptuous chair that pairs beautifully with traditional, as well as, contemporary dining settings.



DIMENSIONS 21.5W x 25.5D x 42H in. 54.61W x 64.77D x 106.68H cm



The Connoisseurs Display SIG-416-221

The Connoisseurs Display Cabinet is the height of visual luxury. A stunning cabinet to feature your most prized collections. A dramatically shaped front offers full length glass doors. A clear mirror back reflects your collection of beautiful pieces and crisp spotlights add the sparkle. The glass doors feature floating hardware. Custom designed handles and hinges are beautifully executed entwined hearts, in a polished gold. Inside luxuriously thick glass shelves are banded in a hand applied gold leaf. The top of the Satin Ebony cabinet has the shape of a subtle mansard roof that offsets the curved front. The cabinet stands on high-polished metal legs joined by gold metal stretchers. This is a beautifully reflective piece that turns any display into an elegant conversation.



57W x 19D x 83H in. 144.78W x 48.26D x 210.82H cm

The Grandiose Credenza SIG-416-211

The Grandiose Credenza lives up to its name. Bold and daring, your eye is immediately drawn to the beautifully dyed eucalyptus veneers and the three custom designed floral-inspired door pulls. The entire case, inside and out, is veneered in Nightfall—truly luxurious attention to detail. The layered door pulls, with highly intricate scrolls and floral patterns, are a piece of art unto themselves. Framing the credenza on each side are translucent acrylic posts that feature a small floral motif. We particularly like how they resemble champagne bubbles. A black stone top completes the story and is a perfect surface for serving beverages or hot dishes. Customized pull out trays, behind the left and right doors, are carved to accommodate your favorite wine bottles. A final Signature detail is the locking drawer behind the center door. This stunning piece is completed with conical legs with polished Majestic Gold details. Drama meets design in the dining room with this piece.



DIMENSIONS

78W x 20D x 39H in. 198.12W x 50.8D x 99.06H cm



The Aficionado Cabinet SIG-416-531

The Aficionado Cabinet makes the same elegant statement that a fine Steinway piano lends to your home. This entertainment/bar cabinet's linear lines and rectangular shape are brought to life in a glossy Piano Black that is trimmed in Majestic Gold. The piece is suspended off the floor on square tapered legs with slender horseshoe-curved gold stretchers. Open the large cabinet doors with brilliant gold quilted knobs to discover the interior cabinet is radiant in Gold Bullion Leaf. This piece is as stunning open as closed, so you can show it off to your guests.



DIMENSIONS 52.5W x 20.5D x 86H in. 133.35W x 52.07D x 218.44H cm



Signature 🎯 Living





Living

Punctuate your design aesthetic in the living room with Signature's cache of over twenty unique occasional tables. Our enviable collection utilizes sophisticated precision-crafted design techniques to create memorable, one-of-a-kind pieces. An Italian black lacquer finish technique creates the elegant luster for our collection of Parisian tables, while metal artistry brings to life an intricate, precision-cut rose pattern for our Rose occasional tables. And finally, our unforgettable drink table, In Bloom, features a unique, three-dimensional rose-embossed crystal top.

The Aristocrat Sofa SGU-416-015-C

This handsomely scaled sofa is the height of fine design. Distinguished by its strong linear lines and tailored to perfection in a rich, dark navy velvet. To touch this fabric is to know Italian luxury! Beautifully scaled for large spaces with tall ceilings or a sophisticated choice to make a grand statement in a cozy den.





DIMENSIONS 108.75W x 40.5D x 29H in. 276.26W x 402.87D x 73.66H cm

The Aristocrat Chair SGU-416-035-C

Truly, a gentlemen's chair and crafted to become a favorite when you think of comfort, the Aristocrat chair is distinguished by its strong linear lines and tailored to perfection in a rich, dark navy velvet. To touch this fabric is to know Italian luxury! Beautifully scaled for large spaces with tall ceilings or a sophisticated choice to make a grand statement in a cozy den. Use a single chair, or group four chairs together, around a cocktail for a dramatic statement.



DIMENSIONS 40.5W x 37D x 29H in. 102.87W x 93.98D x 73.66H cm

The Gem Side SIG-416-421

The Gem Side takes its inspiration from your finest diamond ring. The gleaming Majestic Gold legs emulate a ring's elegantly slender prongs. With its thick beveled crystal top, cut in the shape of a gem, it is the perfect accessory to add sparkle in any room.



DIMENSIONS

17W x 16.25D x 20.25H in. 43.18W x 41.28D x 51.44H cm









The Arabesque Cocktail SIG-416-404

This rectangular cocktail table showcases a star-and-diamond metal fretwork pattern to bring a richness to a piece that should be front and center in your living room. The top frame and thin stretchers are finished in Brushed Majestic Gold, while the frets and square tapered legs are dipped in high-polished Majestic Gold. The piece is topped in ultra-clear glass so as to be perfect when situated between two sofas.



DIMENSIONS

52.75W x 24D x 18.75H in. 133.99W x 60.96D x 47.63H cm

The Arabesque End SIG-416-414


This generous end table slides into environments with antiques or contemporary pieces with equal ease. Its square shape uses the grouping's star-and-diamond metal fretwork pattern. The top frame and thin stretchers are finished in Brushed Majestic Gold, while the frets and square tapered legs are dipped in high-polished Majestic Gold. The piece is topped in ultraclear glass and slides in next to a comfortable sofa with perfect ease.



DIMENSIONS 26.75W x 26.75D x 24H in. 67.95W x 67.95D x 60.96H cm


The Arabesque Cocktail SIG-416-405


If you are looking for a generous square cocktail table that blends seamlessly with other pieces, The Arabesque Cocktail beautifully displays a star-and-diamond metal fretwork pattern to add a special touch to any seating area. The top frame and thin stretchers are finished in Brushed Majestic Gold, while the frets and square tapered legs are dipped in high-polished Majestic Gold. The piece is topped in ultra-clear glass that is perfect for elegant entertaining.



DIMENSIONS


49.5W x 49.5D x 19H in. 125.73W x 125.73D x 48.26H cm





The Arabesque Console SIG-416-446

This dramatic and refined console borrows the star-and-diamond metal fretwork pattern to create a notable piece. The top frame and thin stretchers are finished in Brushed Majestic Gold, while the frets and square tapered legs are dipped in high-polished Majestic Gold. The piece is finished in ultra-clear glass. The result is a long, slender and sophisticated statement for any dining room, hallway or living room.



DIMENSIONS 72.75W x 14.25D x 30H in. 184.79W x 36.2D x 76.2H cm


The Handsome Cocktail SIG-416-403

Bold in Deep Bronze, the clean contemporary lines of this generous cocktail table become a signature statement in any room. The table's highly polished sides and legs are subtly contrasted by a bronze mirror 50-inch square top. This is the perfect centerpiece for rooms with generous seating.



DIMENSIONS

50W x 50D x 16H in. 127W x 127D x 40.64H cm



The Gilded Chair SGU-416-132-B

This fauteuil's intricately carved woodwork is gloriously gilded in a Sterling Silver to be the perfect accent next to a glowing fire. This classically French frame has delicately carved Greco Roman coin, leaf and flower details that encircle the upholstered back and extend down the upholstered arm insets and fluted tapered legs. An ultra-comfortable occasional chair, dressed in a luxurious black velvet, it has an elegance all its own.



DIMENSIONS

26.25W x 28.25D x 38.25H in. 66.68W x 71.76D x 97.16H cm



The Gilded Chair SGU-416-132-A

A French chair is a thing of beauty! This graciously proportioned chair will add a sophisticated aura to any room. This fauteuil's intricately carved woodwork is gloriously gilded in a Sterling Silver. This classically French frame features delicately carved Greco Roman coin, leaf, and flower details that encircle the upholstered back and extend down the upholstered arm insets and fluted tapered legs. Dressed up in a gorgeous neutral fabric that offers the softest of shimmers, it is an exquisite chair for a formal living room or your personal dressing room.







DIMENSIONS

26.25W x 28.25D x 38.25H in. 66.68W x 71.76D x 97.16H cm

The Gilded Chair SGU-416-132-C

This French fauteuil's intricately carved woodwork is gloriously gilded in a warm Sterling Silver to be the perfect accent next to a glowing fire. This classically French frame has Greco Roman coin, leaf and flower details that encircle the upholstered back and extend down the upholstered arm insets and fluted tapered legs. This is a comfortable open-armed piece with an elegance all its own. Upholstered in a woven navy and gold fabric it is the perfect accompaniment to the Aristocrat sofa.







DIMENSIONS

26.25W x 28.25D x 38.25H in. 66.68W x 71.76D x 97.16H cm



The In Bloom Accent Table SIG-016-420

This exquisite cut-crystal accent table is as vibrant as a bouquet in a shimmering gold vase. At 15 inches round, you can peer through the ultra-clear top to see each delicate rose petal come to life in three-dimensional crystal splendor. The fluted metallic Majestic Gold base ensures a design with a truly rosy perspective.



DIMENSIONS

15W x 15D x 24H in. 38.1W x 38.1D x 60.96H cm

The Ribbon Sofa SGU-416-013-A

Classically French with its soft camel-curved back and sweeping arms, The Ribbon Sofa is a thing of beauty, enhanced by the luxurious buff-colored velvet that surrounds the frame. The collection's signature deeply carved ribbon runs around the base of the sofa in a hand-applied Gold Bullion Leaf. The entire piece takes a welcoming position atop rounded trapeze feet.





DIMENSIONS 102W x 35.5D x 34.25H in.

259.08W x 90.17D x 87H cm

The Ribbon Chair SGU-416-033-A

Elegantly enrobed in velvet, this chair has a soft curving back and arms that are a welcoming respite after a long day. Wrapping around the base of the chair is the collection's delicately carved ribbon detail in a soft Gold Bullion Leaf finish. The chair is suspended off the floor on rounded trapeze feet. Lovely and refined, The Ribbon Chair is a perfect addition to any room.







The Rose Cocktail

SIG-416-406

The Rose Cocktail is the perfect size for intimate conversations over a glass of Chateau Lafite-Rothschild. Its large highly polished circular base is a pierced stylized rose pattern, elegantly topped with 1-inch thick black glass, this is an aristocratic statement piece around which to entertain.



DIMENSIONS

41 dia x 19H in. 104.14 dia x 48.26H cm



The Rose Side SIG-416-415

Floral elegance was never more memorable as displayed in this side table with a highly polished base that is created with a Majestic Gold filigree of intertwined roses. This is a sculptural side table that is topped in black glass to add glamour to any seating area.



DIMENSIONS

20.5 dia x 24.5H in. 52.07 dia x 62.23H cm

The Ladies Side SIG-416-412

This pretty side table is a must-have in the collection. Its beautiful white crystal stone top is offset by a base in Crème De La Crème that is trimmed in Gold Bullion Leaf. It's delicately curved contemporary cabriole legs are joined by a stretcher that is finished in a glittering cut crystal finial. This piece is a vision of loveliness in any refined space.



DIMENSIONS 28 dia x 26.25H in. 71.12 dia x 66.68H cm

The Sophisticated Side SIG-416-413

In the same way that Austrian cut crystal adds drama to the most beautiful chandeliers, this crystal glass end table has artfully cut edges at its top and base that bring out a rainbow of reflective light. A perfect piece for the end of a sofa, in the most elegant traditional or contemporary environments, or layered with The Drink Table between two chairs.



DIMENSIONS

20 dia x 24.5H in. 50.8 dia x 62.23H cm

The Drink Table SIG-416-422

This petite crystal table is all the more beautiful with its artfully cut edges that sparkle in the light. Just the right size for a drink or an orchid, this piece adds panache to the most elegant traditional or contemporary environment. Also, this little gem is an excellent addition to layer with The Sophisticated Side Table.



DIMENSIONS 10 dia x 22H in. 25.4 dia x 55.88H cm



As distinguishable as your own individual signature, the bespoke pieces within the Caracole Signature collection offer you the opportunity to create an enduring home aesthetic that is uniquely you.

The Jewel Bench SGU-416-151-A

This true jewel of a bench is elegantly dressed in luxurious black velvet. The generously upholstered seat has gracefully carved cabriole legs finished in a Sterling Silver. Characteristically French, we say "magnifique!"



DIMENSIONS

37.5W x 18.5D x 20H in. 95.25W x 46.99D x 50.8H cm

The Parisian Chair SGU-416-131-A

Borrowing from fauteuil á la reine designs of the past, The Parisian Chair exhibits the structure of classic open armchairs that were preferred by royalty at the time of Louis XIV. With a nod to the past, our chair has been contemporized with a graciously carved frame dipped in a Satin Ebony finish and hand-detailed with Gold Highlights to bring out the curvaceousness of the frame. Its high back and cushioned seat and arms exhibit a rich buff-colored velvet. Gloriously comfortable, yet highly sophisticated, this piece is royal indeed.



DIMENSIONS 27.25W x 30D x 37.25H in. 69.22W x 76.2D x 94.62H cm

The Contempo Side SIG-416-416

Distinctive design results in a side table that will stir a conversation in any room. The beauty of your decor is given a contemporary edge when it's paired with the irregular angles of this hexagonal table. A black glass top compliments the deep bronze metal base. Place by a chair or sofa or group a couple together for an artistic display. Two sizes are available.



DIMENSIONS 23W x 23.25D x 24H in.

58.42W x 59.06D x 60.96H cm

The Contempo Side SIG-416-472

Distinctive design results in a side table that will stir a conversation in any room. The beauty of your decor is given a contemporary edge when it's paired with the irregular angles of this smaller-scaled hexagonal table. The deep bronze base features a black glass top that finishes off this knockout. Place by a chair or sofa or group a couple together for an artistic display. Two sizes are available.



DIMENSIONS

16.75W x 14.5D x 19.5H in. 42.55W x 36.83D x 49.53H cm

Think of all the beautiful spaces within the home that could be enhanced by the addition of a stylish side table. A pair tucked beside the bath offer a convenient perch for a towel, candle and bath salts. Crafted in a deep bronze metal with a black glass top, our Contempo side tables come in two sizes and look equally beautiful next to your favorite chair or tucked under one of our elegant consoles to offer an additional serving surface.





The Contempo Side SIG-416-411

Distinctive design results in a side table that will stir a conversation in any room. The beauty of your decor is given a warm Majestic Gold glow when it is reflected off the irregular angles of this hexagonal table. White crystal stone adorns the top of this contemporary knockout that can be placed by a chair or sofa for an added spectacular statement.



DIMENSIONS 23W x 23.25D x 24H in.

58.42W x 59.06D x 60.96H cm

The Contempo Side SIG-416-471

Distinctive design results in a side table that will stir a conversation in any room. This smallerscaled side table will bring a warm Majestic Gold glow to your decor when it is reflected off the irregular angles of this hexagonal table. White crystal stone adorns the top of this contemporary knockout that can be placed by a chair or sofa for an added spectacular statement.



DIMENSIONS

16.75W x 14.5D x 19.5H in. 42.55W x 36.83D x 49.53H cm



The Elegant Console SIG-416-447

This Deep Bronze console with inset Majestic Gold panels will add a highly polished mystique to any room. Its thin, square tapered legs create sleek supports for this crescentshaped table. Generously sized at 80 inches, it is a perfect service piece in a dining room or beautifully stands behind a sofa.



DIMENSIONS 80W x 16D x 36.5H in. 203.2W x 40.64D x 92.71H cm

The Elegant Demi SIG-416-448

The Elegant Demi is the hall table you have been looking for! It is a Deep Bronze console with inset Majestic Gold panels, all of which have been highly polished to a beautiful sheen. Its thin, square tapered legs create sleek supports for this crescent-shaped table with sophisticated high-polished top.



DIMENSIONS

43.75W x 18D x 30.5H in. 111.13W x 45.72D x 77.47H cm



The Parisian Console SIG-416-441

The standout cabriole legs on this 71-inch console make a memorable French-inspired statement. Finished in shiny Piano Black, the curvy legs look like they are wearing brilliant gold boots that are joined by the collection's defining Majestic Gold ribbon stretcher. One drawer dressed with brilliant round quilted gold knobs. This graceful console will make a stylish statement in a hallway or behind a sofa.



DIMENSIONS

71W x 19D x 32.5H in. 180.34W x 48.26D x 82.55H cm

The Parisian Console SIG-416-443

The standout cabriole legs on this 71-inch console make a memorable French-inspired statement. Finished in Crème De La Crème, the curvy legs look like they are wearing brilliant gold boots that are joined by the collection's defining Majestic Gold ribbon stretcher. One drawer is dressed with a brilliant round quilted gold knob. This graceful console will make a stylish statement in a hallway or behind a sofa.



DIMENSIONS 71W x 19D x 32.5H in. 180.34W x 48.26D x 82.55H cm



The Parisian Desk SIG-416-451

The Parisian Desk is a piece of refined elegance. Wrapped in Crème De La Crème paint, the desk has a sleek flat front with a soft curve at the corners. Its five drawers are outlined in a hand painted gold bead. The center drawer locks with a beautiful gold key. The piece is accented with round quilted gold knobs and four cast metal Majestic Gold cabriole legs.

This is a memorable desk on which to finish writing your next novel.



Create a sophisticated workspace within your bedroom or living room by tucking this lovely desk into a corner or under a window. Whether working from home or simply using its beautiful work surface to write a letter, our Parisian desk with its elegant Crème De La Crème finish and Gold Bullion accents will blend seamlessly into any setting. A locking drawer with graceful gold key will ensure privacy.







Bedroom

Signature offers the most luxurious and compelling sophistication for your master suite. Dramatic scaling, couture tailoring elements and unexpected materials come together to create a sanctuary worthy of your highest expectations. The Parisian-inspired gold Ribbon bed is inset with either crème or black velvet and pairs beautifully with the luminous high sheen Crème De La Crème finish or the rich custom-dyed eucalyptus in our Nightfall finish.

The Ribbon Bed SIG-416-104 | SIG-416-124 | SIG-416-144

Graceful in its softness and refinement, The Ribbon Bed is a bed that will wind its way into your heart. The delicately carved frame curves around the headboard and flows down along the side rails and footboard in decorative style. Not to be missed is the depth of carving that adds elegant dimension to this sumptuous bed. Bathed in a warm Gold Bullion Leaf finish, the free-flowing wood carving is the perfect trim for the plush crème velvet that surrounds the entire bed, embracing you in elegance. The bed is suspended off the floor on rounded trapeze feet. Distinctly French in style, this piece is the prettiest of presents for any bedroom.



QUEEN DIMENSIONS 69.25W x 86D x 65H in. 175.9W x 218.44D x 165.1H cm KING DIMENSIONS 85.25W x 86D x 65H in. 216.54W x 218.44D x 165.1H cm CAL KING DIMENSIONS 81.25W x 90D x 65H in. 206.38W x 228.6D x 165.1H cm

The Aristocrat Nightstand SIG-416-063

The Aristocrat Nightstand is the perfect accessory for any regal bed. Luminous in its high-sheen Creme De La Creme finish, this sleek silhouette has a softly bowed front that is adorned with beautiful, round gold metal knobs. The piece sits atop a shimmering warm leather quilted base and trapezoidal legs. With four generous drawers, the top twin drawers have been accessorized with removable quilted drawer liners.



DIMENSIONS 38.5W x 18D x 29.75H in. 97.79W x 45.72D x 75.57H cm

The Parisian Nightstand SIG-416-062

This glamorous nightstand brings the collection's signature ribbon details to life. The elegant French-inspired piece has been given a contemporary twist. Covered in Crème De La Crème paint, two-thirds of the gracefully curved cabriole legs are dipped in brilliant Majestic Gold with a stylized gold ribbon stretcher. Pull the round quilted gold knobs to open the drawer which features a beautifully upholstered interior in an elegant crème shagreen pattern. The Parisian Nightstand is a couture statement for any Signature bed!



DIMENSIONS

29.5W x 21.5D x 29.5H in. 74.93W x 54.61D x 74.93H cm

The Parisian Dresser SIG-416-031

The Parisian Dresser is quintessentially French deco. Reminiscent of that era, this piece is wrapped in sumptuous, Crème De La Crème paint and each of the drawers are outlined in a hand-painted gold bead. The dresser has a sleek flat front that softly curves at the corners and is accented with round gold pulls featuring a quilted pattern that emulates classic couture design. Four brilliant Majestic Gold cabriole legs suspend the dresser off the floor. The top drawers feature interior drawer bottoms in warm taupe quilted leather removable liners. The icing on the cake of this sophisticated dresser is the lustrous, thick crème stone top. This is the dresser that will lend a radiant glow in the most chic bedrooms.



DIMENSIONS 73.5W x 19.5D x 35.75H in. 186.69W x 49.53D x 90.81H cm





The Ribbon Bed SIG-416-103 | SIG-416-123 | SIG-416-143

Graceful in its softness and refinement, The Ribbon is a bed that will wind its way into your heart. The delicately carved frame curves around the headboard and flows down along the side rails and footboard in decorative style. Not to be missed is the depth of carving that adds elegant dimension to this sumptuous bed. Bathed in a warm Gold Bullion Leaf finish, the free-flowing wood carving is the perfect trim for the plush black velvet that surrounds the entire bed, embracing you in elegance. The bed is suspended off the floor on rounded trapeze feet. Distinctly French in style, this piece is the prettiest of presents for any bedroom.



QUEEN DIMENSIONS 69.25W x 86D x 65H in. 175.9W x 218.44D x 165.1H cm KING DIMENSIONS 85.25W x 86D x 65H in. 216.54W x 218.44D x 165.1H cm CAL KING DIMENSIONS 81.25W x 90D x 65H in. 206.38W x 228.6D x 165.1H cm

The Parisian Nightstand SIG-416-061

The collection's signature ribbon details come to life in this elegant French-inspired nightstand. A standout with its shiny Piano Black finish, the graceful cabriole legs have been given a high dose of drama by sheathing two-thirds of the legs in brilliant Majestic Gold with a stylized gold ribbon stretcher. Pull the round quilted gold knobs to open the drawer which features a beautifully upholstered interior in a deep shagreen. The Parisian Nightstand is a couture statement for any Signature bedroom.



DIMENSIONS 29.5W x 21.75D x 29.75H in.

74.93W x 55.25D x 75.57H cm







The Aristocrat Nightstand SIG-416-064

The Aristocrat Nightstand is the perfect companion for any regal bed. Luminous in its high-sheen Nightfall finish—a rich eucalyptus veneer that has been custom-dyed. This sleek silhouette has a softly bowed front that is adorned with beautiful, round gold metal knobs in a quilted pattern. The piece sits atop a warm taupe quilted leather base and trapezoidal legs, adding dimension and elegance. With four generous drawers, the top twin drawers have been accessorized with removable quilted drawer liners.



DIMENSIONS 38.5W x 18D x 29.75H in. 97.79W x 45.72D x 75.57H cm



The Parisian Dresser SIG-416-032

The Parisian Dresser is quintessentially French deco. Reminiscent of that era, this piece is wrapped in sumptuous, Creme De La Creme paint. Each of the drawers are outlined in black lacquer. The dresser has a sleek flat front that softly curves at the corners and is accented with round pulls in polished gold that emulate classic couture design. Four brilliant Majestic Gold cabriole legs suspend the dresser off the floor. The top drawers feature interior drawer bottoms in a warm quilted leather. The icing on the cake of this sophisticated dresser is the lustrous, thick black stone top to accentuate the uniqueness of this piece. This dresser will be the highlight in any chic bedroom.



DIMENSIONS

73.5W x 19.5D x 35.75H in. 186.69W x 49.53D x 90.81H cm

The Quintessential Chest SIG-416-023

The Quintessential Chest is in a class by itself when it comes to its patina and details. Custom dyed eucalyptus veneer has been hand-rubbed to a gleaming shine with a rich Nightfall finish that brings out the beauty of the grain. The linear appeal of this threedrawer chest is offset by its curvaceous acrylic base, giving this piece a contemporarized French flair. Each drawer is detailed with round quilted gold knobs. Open the top drawer to find a warm quilted pad for that extra ahhhh of luxury. Whether in a living room, dining room, hallway or bedroom, this piece fits seamlessly with antiques or the most contemporary designs.



DIMENSIONS 55.5W x 19.5D x 36.5H in. 140.97W x 49.53D x 92.71H cm





The Aristocrat Dining Table

SIG-416-201 98W x 50D x 30H in 248.92W x 127D x 76.2H cm

Extends to 142" with 2-22" leaves. Leather Base: 9085-75CC-Q

page: 5



The Rose Dining Table SIG-416-204 72 dia x 29.5H in 182.88 dia x 74.93H cm

Black glass top.



The Regal Dining Chair SIG-416-271 25.5W x 25.5D x 40.5H in 64.77W x 64.77D x 102.87H cm

Frame features coin and leaf details. Body Fabric: Inside Back, Seat and Welt 3090-87CC; Outside Back 5109-88CC

page: 14



The Regal Dining Side Chair

SIG-016-281 25.5W x 25.5D x 40.25H in 64.77W x 64.77D x 102.24H cm

Frame features coin and leaf details. Body Fabric: Inside Back, Seat and Welt 3090-87CC; Outside Back 5109-88CC

page: 15



The Sophisticates Dining Chair SIG-416-282

21.5W x 25.5D x 42H in 54.61W x 64.77D x 106.68H cm

Metal ferrule. Decorative metal pull on back of chair. Fabric: 2434-87CC

page: 17



The Aristocrat Dining Chair SIG-416-283 22W x 25.5D x 42.5H in 55.88W x 64.77D x 107.95H cm

Metal ferrule. Decorative metal pull and quilted leather on back of chair. Fabric: 9085-75CC, 9085-75CC-Q



The Aficionado Cabinet SIG-416-531 52.5W x 20.5D x 86H in 133.35W x 52.07D x 218.44H cm

Metal stretcher at bottom. Two doors: behind doors are Gold Bullion Leaf. Two-way mirror. Two adjustable glass shelves. Lit interior. TV area. Pullout mirrored work surface. Four drawers at bottom. Bottom two are routed for wine bottle storage. Holds six bottles in each.

page: 22



The Grandiose Credenza SIG-416-211 78W x 20D x 39H in 198.12W x 50.8D x 99.06H cm

Black granite stone top. Three doors. Acrylic post with Majestic Gold accents. Outside doors: two pull-out wine shelves that hold six bottles per shelf. Opening at bottom middle door: one locking drawer. Drawer with silver insert. Opening at bottom.



The Connoisseurs Display Cabinet SIG-416-221 57W x 19D x 83H in 144.78W x 48.26D x 210.82H cm

Metal base. Mirrored back panel. Two glass doors. Three glass shelves with plate grooves and gold leaf edge. Led lighting.

page: 19



The Arabesque Display SIG-416-222 68.5W x 16.25D x 77H in 173.99W x 41.28D x 195.58H cm

Two fret doors. Glass shelves. LED lighting.



The Ribbon Sofa SGU-416-013-A 102W x 35.5D x 34.25H in 259.08W x 90.17D x 87H cm

Carved wood base. Loose seat cushions. Tight back. Blendown supreme cushion with memory foam topper. 8-way hand tied seat. Feather down pillows. Body Fabric: 2432-35CC; Pillow Fabric: 2-20" x 20" Pillows 3105-41CC

page: 46



The Ribbon Chair SGU-416-033-A 34.75W x 36.5D x 32.25H in 88.27W x 92.71D x 81.92H cm

Carved wood base. Loose seat cushion. Tight back. Blendown supreme cushion with memory foam topper. 8-way hand tied seat. Feather down pillow. Body Fabric: 2432-35CC; Pillow Fabric: 1-20" x 20" Pillow 3105-41CC

page: 47



The Aristocrat Chair SGU-416-035-C 40.5W x 37D x 29H in 102.87W x 93.98D x 73.66H cm

Blendown supreme cushion with memory foam topper. 8-way hand tied seat. Feather down pillows. Body Fabric: 2538-12CC; Pillow Fabric: 1 - 22" x 14" Kidney Pillow 2541-12CC with Contrast Welt 2538-12CC



The Aristocrat Sofa SGU-416-015-C 108.75W x 40.5D x 29H in 276.23W x 102.87D x 73.66H cm

Blendown supreme cushion with memory foam topper. 8-way hand tied seat. Feather down pillows. Body Fabric: 2538-12CC; Pillow Fabric: 3 - 22" x 14" Kidney Pillows 2541-12CC with Contrast Welt 2538-12CC



The Parisian Chair SGU-416-131-A 27.25W x 30D x 37.25H in 69.22W x 76.2D x 94.62H cm

Plush poly foam cushion. 8-way hand tied seat. Carved French-inspired frame. Tight seat and back. Upholstered arm pads. Body Fabric: 2432-35CC

page: 59



The Gilded Chair SGU-416-132-B 26.25W x 28.25D x 38.25H in 66.68W x 71.76D x 97.16H cm

Plush poly foam cushion. 8-way hand tied seat. Intricately carved frame. Tight seat and back. Upholstered arm pads. Body Fabric: 2434-90CC



The Gilded Chair

SGU-416-132-A 26.25W x 28.25D x 38.25H in 66.68W x 71.76D x 97.16H cm

Plush poly foam cushion. 8-way hand tied seat. Intricately carved frame. Tight seat and back. Upholstered arm pads. Body Fabric: 3122-34CC

page: 42



The Gilded Chair SGU-416-132-C 26.25W x 28.25D x 38.25H in 66.68W x 71.76D x 97.16H cm

Plush poly foam cushion. 8-way hand tied seat. Intricately carved frame. Tight seat and back. Upholstered arm pads. Body Fabric: 2541-12CC



The Arabesque Cocktail SIG-416-404 52.75W x 24D x 18.75H in 133.99W x 60.96D x 47.63H cm

Glass top. Fret work under glass. Top frame and stretchers in Brushed Majestic Gold. Legs and fret work in Majestic Gold.

page: 32



The Arabesque Cocktail SIG-416-405

49.5W x 49.5D x 19H in 125.73W x 125.73D x 48.26H cm

Glass top. Fret work under glass top. Top frame and stretchers in Brushed Majestic Gold. Legs and fret work in Majestic Gold.

page: 34



The Arabesque End SIG-416-414 26.75W x 26.75D x 24H in 67.95W x 67.95D x 60.96H cm

Glass top. Fret work under glass. Top frame and stretchers in Brushed Majestic Gold. Legs and fret work in Majestic Gold.

page: 33



The Arabesque Console SIG-416-446 72.75W x 14.25D x 30H in 184.79W x 36.2D x 76.2H cm

Glass top. Fret work under glass top. Frame and stretchers in Brushed Majestic Gold. Legs and fret work in Majestic Gold.



The Contempo Side SIG-416-471 16.75W x 14.5D x 19.5H in 42.55W x 36.83D x 49.53H cm

White crystal stone top.

page: 65



The Contempo Side SIG-416-411

23W x 23.25D x 24H in 58.42W x 59.06D x 60.96H cm

White crystal stone top.

page: 64



The Contempo Side SIG-416-472 16.75W x 14.5D x 19.5H in 42.55W x 36.83D x 49.53H cm

Black glass top.

page: 61



The Contempo Side SIG-416-416 23W x 23.25D x 24H in 58.42W x 59.06D x 60.96H cm

Black glass top.



The Rose Cocktail SIG-416-406 41 dia x 19H in 104.14 dia x 48.26H cm

Black glass top.

page: 50



The Rose Side SIG-416-415 20.5 dia x 24.5H in 52.07 dia x 62.23H cm

Black glass top.

page: 52



The Elegant Demi SIG-416-448 43.75W x 18D x 30.5H in 111.13W x 45.72D x 77.47H cm

Majestic Gold accent panels.

page: 68



The Elegant Console SIG-416-447 80W x 16D x 36.5H in

203.2W x 40.64D x 92.71H cm

Majestic Gold accent panels.



The Sophisticated Side SIG-416-413 20 dia x 24.5H in 50.8 dia x 62.23H cm

Cast glass.

page: 54



The Gem Side SIG-416-421 17W x 16.25D x 20.25H in 43.18W x 41.28D x 51.44H cm

Crystal top.

page: 28



The Drink Table SIG-416-422

10 dia x 22H in 25.4 dia x 55.88H cm

Cast glass.

page: 55



The In Bloom Accent Table SIG-016-420 15W x 15D x 24H in

38.1W x 38.1D x 60.96H cm

Cast crystal top.



The Ladies Side SIG-416-412 28 dia x 26.25H in 71.12 dia x 66.68H cm

White crystal stone top. Removable crystal finial.

page: 53



The Parisian Desk SIG-416-451 62.5W x 27D x 30H in 158.75W x 68.58D x 76.2H cm

Five drawers with soft-close guides. Middle drawer with lock and pencil tray.

page: 73



The Parisian Console SIG-416-443 71W x 19D x 32.5H in 180.34W x 48.26D x 82.55H cm

One drawer with soft-close guides. Metal stretcher at bottom in Majestic Gold.

page: 71



The Parisian Console SIG-416-441 71W x 19D x 32.5H in 180.34W x 48.26D x 82.55H cm

One drawer with soft-close guides. Metal stretcher at bottom in Majestic Gold.





The Handsome Cocktail SIG-416-403 50W x 50D x 16H in 127W x 127D x 40.64H cm Bronze mirror top.

page: 38

The Jewel Bench

SGU-416-151-A 37.5W x 18.5D x 20H in 95.25W x 46.99D x 50.8H cm

Plush poly foam cushion. Carved cabriole legs. Tight seat.

page: 58



The Quintessential Chest SIG-416-023 55.5W x 19.5D x 36.5H in 140.97W x 49.53D x 92.71H cm

Acrylic base. Three drawers with soft-close guides. Top drawer with quilted leather insert. Leather: 9085-75CC-Q



The Ribbon Bed - King SIG-416-124

> 85.25W x 86D x 65H in 85.25W x 86D x 65H cm

Available in Queen and Cal-King. Carved wood headboard, footboard, and side rail. Fabric: 2434-87CC

page: 78



The Parisian Nightstand SIG-416-062 29.5W x 21.5D x 29.5H in

29.5W x 21.5D x 29.5H cm

One drawer with fully upholstered creme shagreen liner and soft-close guides. Metal stretcher at bottom in Majestic Gold.

page: 80

•	•	•
•		

The Parisian Dresser SIG-416-031 73.5W x 19.5D x 35.75H in 73.5W x 19.5D x 35.75H cm

White jade stone top. Seven drawers with soft-close guides. Top drawers with quilted leather insert. Center drop down locking drawer. Leather: 9085-75CC-Q



The Aristocrat Nightstand SIG-416-063 38.5W x 18D x 29.75H in 38.5W x 18D x 29.75H cm

Four drawers with soft-close guides. Top two drawers with quilted leather removable pad. Leather: 9085-75CC-Q



The Ribbon Bed - King SIG-416-123 85.25W x 86D x 65H in 216.54W x 218.44D x 165.1H cm

Available in Queen and Cal-King. Carved headboard, footboard, and side rail. Fabric: 2434-90CC

page: 84



The Parisian Nightstand

SIG-416-061 29.5W x 21.75D x 29.75H in 29.5W x 21.75D x 29.75H cm

One drawer with fully upholstered black shagreen liner and soft-close guides. Metal stretcher at bottom in Majestic Gold.

page: 85



The Parisian Dresser SIG-416-032 73.5W x 19.5D x 35.75H in 186.69W x 49.53D x 90.81H cm

Black stone top. Seven drawers with soft-close guides. Top drawers with quilted leather insert. Center drop down locking drawer. Leather: 9085-75CC-Q



The Aristocrat Nightstand SIG-416-064 38.5W x 18D x 29.75H in 97.79W x 45.72D x 75.57H cm

Four drawers with soft-close guides. Top two drawers with quilted leather removable pad. Leather: 9085-75CC-Q

The Aficionado Cabinet	
The Arabesque Cocktail	
The Arabesque Cocktail	
The Arabesque Console	
The Arabesque Display	
The Arabesque End	
The Aristocrat Chair	
The Aristocrat Dining Chair	
The Aristocrat Dining Table	
The Aristocrat Nightstand	
The Aristocrat Nightstand	
The Aristocrat Sofa	
The Connoisseurs Display	
The Contempo Side	
The Contempo Side	
-	
The Contempo Side	
The Contempo Side	
The Drink Table	
The Elegant Console	
The Elegant Demi	
The Gem Side	
The Gilded Chair-A	
The Gilded Chair-B	
The Gilded Chair-C	
The Grandiose Credenza	
The Handsome Cocktail	
The In Bloom Accent Table	
The Jewel Bench	
The Ladies Side	
The Parisian Chair	
The Parisian Console	
The Parisian Console	
The Parisian Desk	
The Parisian Dresser	
The Parisian Dresser	
The Parisian Nightstand	
The Parisian Nightstand	
The Quintessential Chest	
The Regal Dining Arm Chair	-
The Regal Dining Side Chair	
The Ribbon Bed	
The Ribbon Bed	84.
The Ribbon Chair	
The Ribbon Sofa	
The Rose Cocktail	
The Rose Dining Table	
The Rose Side	
The Sophisticated Side	
The Sophisticates Dining Chair	

sku number

SGU-416-013-A	
SGU-416-015-C	
SGU-416-033-A	
SGU-416-035-A	
SGU-416-131-A	
SGU-416-132-A	
SGU-416-132-B	
SGU-416-132-C	
SGU-416-151-A	
SIG-016-281	
SIG-016-420	
SIG-416-023	
SIG-416-031	
SIG-416-032	
SIG-416-061	
SIG-416-062	80
SIG-416-063	
SIG-416-064	
SIG-416-123	
SIG-416-124	
SIG-416-201	
SIG-416-204	
SIG-416-211	
SIG-416-221	
SIG-416-222	
SIG-416-271	
SIG-416-282	
SIG-416-283	
SIG-416-403	
SIG-416-404	
SIG-416-405	
SIG-416-406	
SIG-416-411	
SIG-416-412	
SIG-416-413	
SIG-416-414	
SIG-416-415	
SIG-416-416	
SIG-416-421	
SIG-416-422	
SIG-416-441	
SIG-416-443 SIG-416-446	
SIG-416-447	
SIG-416-448	
SIG-416-4ET	
SIG-416-451	
SIG-416-471	



www.CaracoleSignature.com